

UVic CES Faculty Report for Courses Offered in FA (201605)

UVic Course Experience Survey - Summer 2016

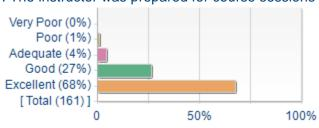
Project Audience 373 Responses Received 161 Response Ratio 43%

Creation Date Mon, Sep 26, 2016



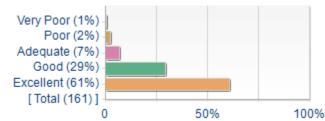
I Instructor's Teaching - Students' Ratings on the Following Statements:

1. The instructor was prepared for course sessions 2. The instructor's explanations of concepts were



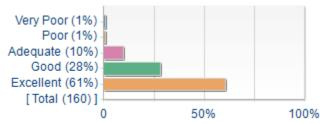
Statistics	Value
Response Count	161
Mean	4.61
Median	5.00
Standard Deviation	+/-0.63

The instructor's explanations of concepts were clear



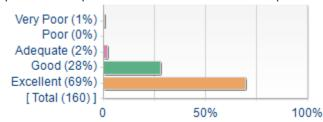
Statistics	Value
Response Count	161
Mean	4.47
Median	5.00
Standard Deviation	+/-0.78

3. The instructor motivated you to learn in this course



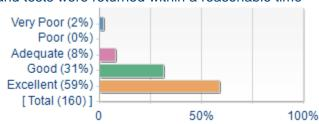
Statistics	Value
Response Count	160
Mean	4.47
Median	5.00
Standard Deviation	+/-0.75

4. The instructor was available to answer your questions or provide extra assistance as required



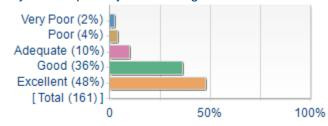
Statistics	Value
Response Count	160
Mean	4.66
Median	5.00
Standard Deviation	+/-0.58

5. The instructor ensured that your assignments and tests were returned within a reasonable time



Statistics	Value
Response Count	160
Mean	4.45
Median	5.00
Standard Deviation	+/-0.80

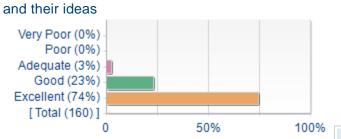
6. The instructor was helpful in providing feedback to you to improve your learning in this course



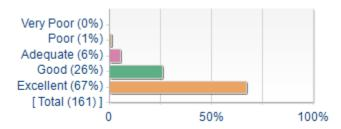
Statistics	Value
Response Count	161
Mean	4.23
Median	4.00
Standard Deviation	+/-0.95

7. The instructor demonstrated respect for students 8. Overall, the instructor was effective in this course

CES Roll-up by Faculty Code Report (FA 201605)



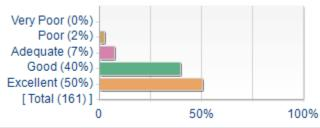
Statistics	Value
Response Count	160
Mean	4.72
Median	5.00
Standard Deviation	+/-0.50



Statistics	Value
Response Count	161
Mean	4.59
Median	5.00
Standard Deviation	+/-0.66

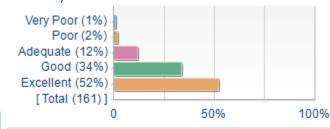
Il Course Design - Students' Ratings on the Following Statements:

1. The course structure, goals and requirements were clear



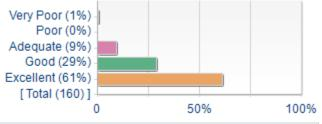
Statistics	Value
Response Count	161
Mean	4.38
Median	5.00
Standard Deviation	+/-0.73

2. The materials provided for learning the course content (e.g. handouts, posted material, lab manuals) were clear



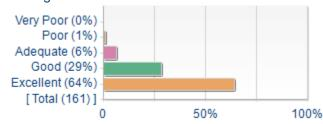
Statistics	Value
Response Count	161
Mean	4.35
Median	5.00
Standard Deviation	+/-0.81

3. The assigned work helped your understanding of 4. The course provided opportunities for you to the course content become engaged with the course material, for



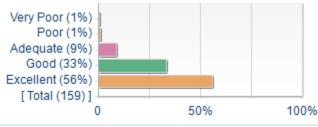
Statistics	Value
Response Count	160
Mean	4.50
Median	5.00
Standard Deviation	+/-0.72

4. The course provided opportunities for you to become engaged with the course material, for example through class discussions, group work, student presentations, on-line chat, or experiential learning



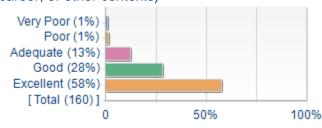
Statistics	Value
Response Count	161
Mean	4.55
Median	5.00
Standard Deviation	+/-0.67

5. The methods of assessment used to evaluate your learning in the course were fair



Statistics	Value
Response Count	159
Mean	4.43
Median	5.00

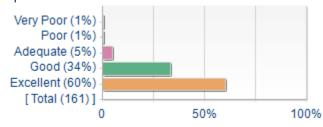
6. The course provided relevant skills and information (e.g. to other courses, your future career, or other contexts)



Statistics	Value
Response Count	160
Mean	4.41

Standard Deviation	+/-0.76 Median
	Standard Deviation

7. Overall, the course offered an effective learning experience

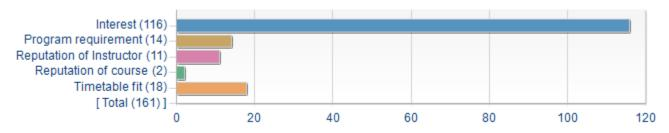


Statistics	Value
Response Count	161
Mean	4.52
Median	5.00
Standard Deviation	+/-0.68

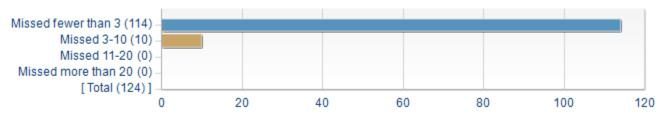
5.00 +/-0.80

III Statements About The Students:

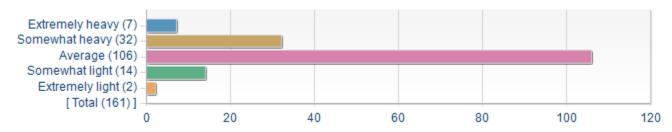
My primary reason for taking the course.



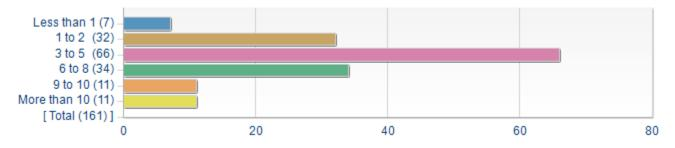
The approximate number of classes or labs that I did not attend



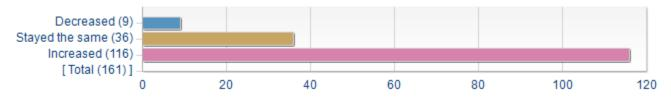
Relative to other courses I have taken at UVic, the workload in this course was



The approximate number of hours per week I spent studying for this course outside of class time:

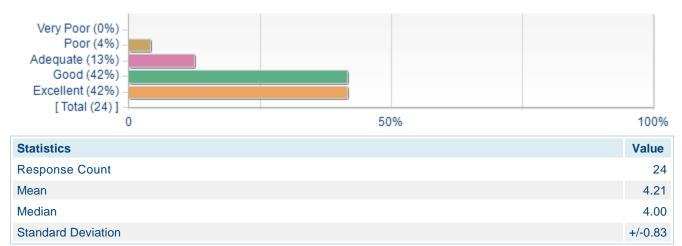


As a result of my experience in this course, my interest in the material:

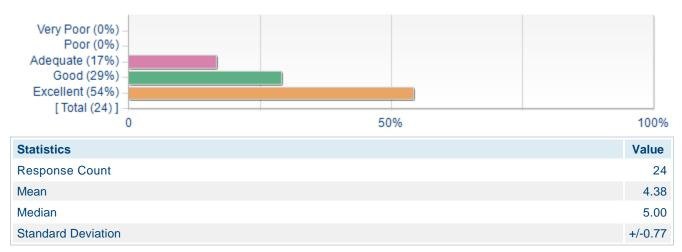


IV Additional Statments:

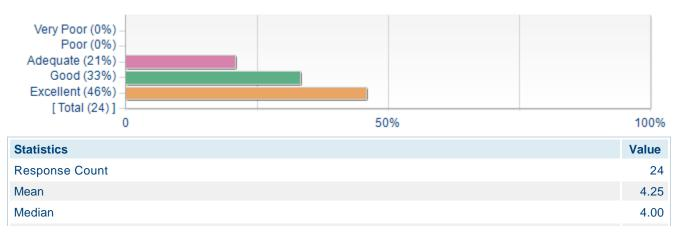
The course/instructor has fostered progress in my skills (i.e. musical, technical, ensemble, research, writing).



The knowledge I gained in this course has inspired me to greater understanding of the subject.

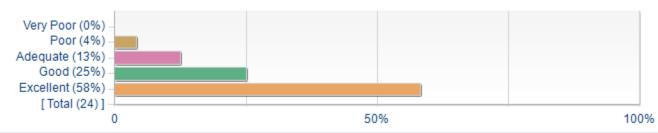


The course/instructor has encouraged initiative, intellectual curiosity and critical thinking.



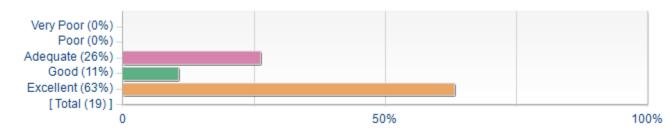
Standard Deviation +/-0.79

The course has fostered my creativity, intellectual development and musicianship.



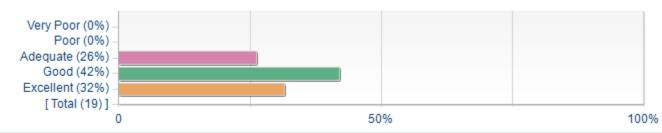
Statistics	Value
Response Count	24
Mean	4.38
Median	5.00
Standard Deviation	+/-0.88

The course helped me to develop my creative potential within the discipline.



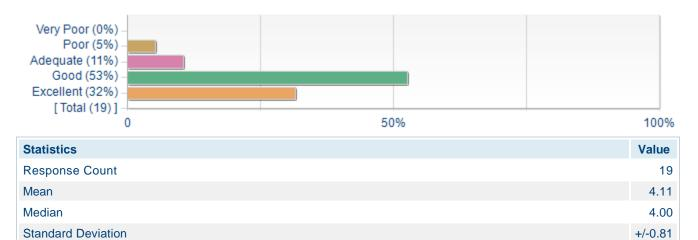
Statistics	Value
Response Count	19
Mean	4.37
Median	5.00
Standard Deviation	+/-0.90

The facilities are appropriate to the course.

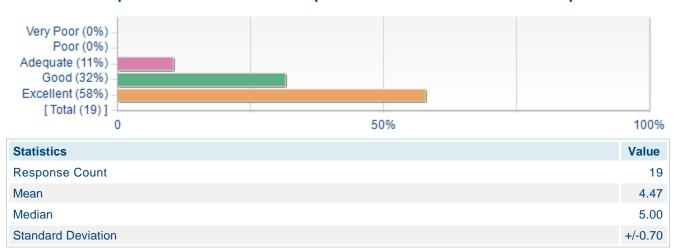


Statistics	Value
Response Count	19
Mean	4.05
Median	4.00
Standard Deviation	+/-0.78

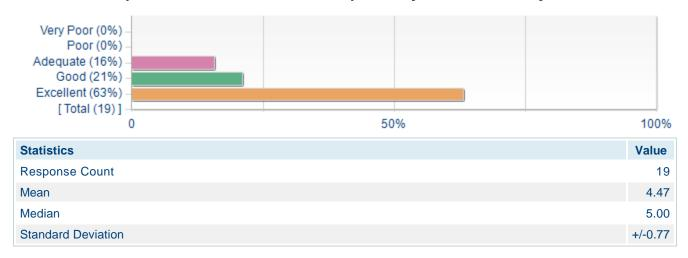
The technical support is appropriate to the course.



The course helped me to think about the possibilities available to this discipline.

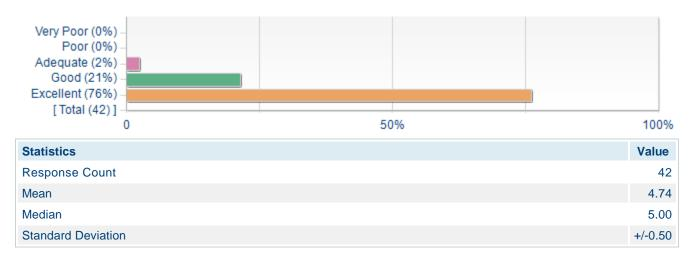


The course helped me understand how to express my ideas effectively.

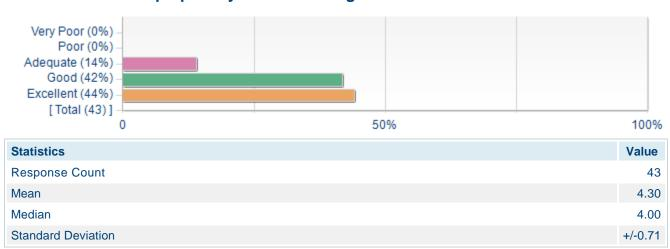


The classes began on time.

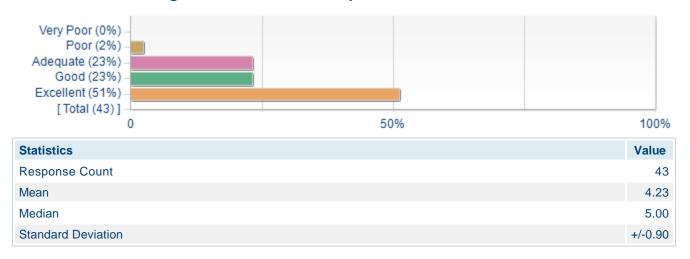
CES Roll-up by Faculty Code Report (FA 201605)



The course content prepared you for the assignments and/or exam.

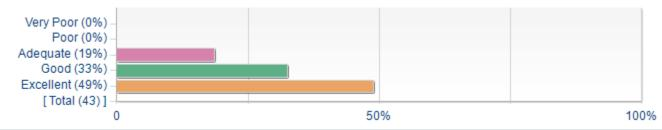


The instructor made good use of the course pack and/or text.



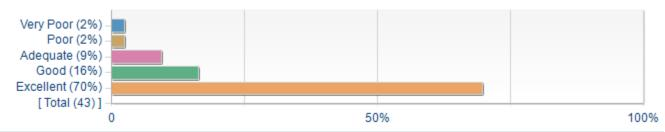
The instructor helped to keep discussions focused, relevant and coherent.

CES Roll-up by Faculty Code Report (FA 201605)



Statistics	Value
Response Count	43
Mean	4.30
Median	4.00
Standard Deviation	+/-0.77

I would take another class from instructor .



Statistics	Value
Response Count	43
Mean	4.49
Median	5.00
Standard Deviation	+/-0.94

My Instructor gave time in class to complete this survey.

Options	Count	Percentage
Yes	57	36%
No	90	56%
Does not apply (online course, field course, etc.)	13	8%